



2.39 ACRES · HOUSE & ACREAGE



PRICE \$4,850,000

Frontage #1: 542.94 ft (No. 4 Road)
Frontage #2: 747.27 ft (South Parallel Rd.)

Depth: 566.86 ft

ABOUT THE PROPERTY

2.39 ACRES located at the corner of No. 4 Road and South Parallel Road with high visibility from Highway #1 in Abbotsford.

Featuring a 2,283 SQ/FT Home with 3 Bedrooms and 3 Bathrooms, and a 400 SQ/FT storage shed. Offers all utilities such as 3 Phase Power, City Water, Natural Gas, and Septic System. The main driveway access has been extended to 12 meters or 39.3 feet to accommodate large trucks for shipping and receiving. The Food Processing Facility is a fully steel structure that is 14,707 SQ/FT built in 2022. The facility contains a large open area of 10,478 SQ/FT area with an 18' Clearance, 600 SQ/FT Cold Storage, 600 SQ/FT Dry Storage, and 220 SQ/FT Shipping area with 1 Loading Dock, a Lunchroom, a Change Room, and a Washroom.



- **PID** 007-974-876
- MLS R2852220
- GROSS TAX \$2,105.59 2023
- ZONING A2

DUE DILIGENCE DOCUMENTS

- Title Search
- Property Disclosure Statement (Upon Accepted Offer)
- Zoning Document

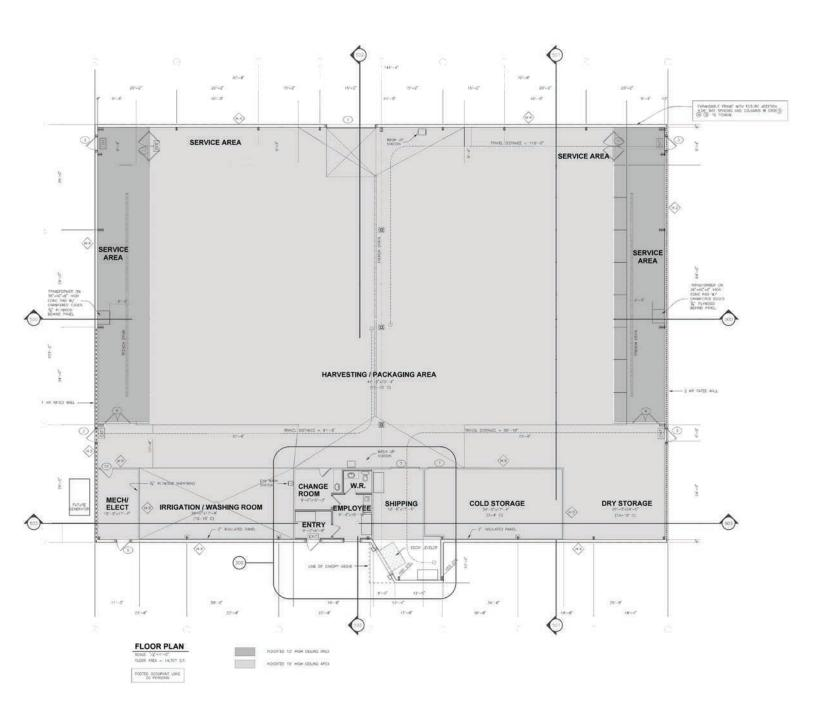

















































JAY KHAKH 604-418-2937 jay@farmsinbc.com NAV SEKHON 604-782-0988 nav@farmsinbc.com **EXP**

farmsinbc.com

copied, altered, distributed, stored or transferred in any form or by any means without express written permission. Locations, dimensions, specifications, prices and features are approximate and subject to change without notice. Not intended to solicit properties